MSBLO-A-T 014 1,0m

Male straight to female straight M12 - M12 4-pole

Image



R

ELEKTRONIK stay connected

Approvals



40021 schnical Data erating voltage max. 250 V AC/DC pyly current per contact (40 °C) max. 4 A screw thread M12 x 1 mm² (recommended torque = 0.6 Nm) self-securing screw thread M12 x 1 mm² (recommended torque = 0.6 Nm) self-securing tection IP67 mperature range 25+85 °C, depending on cable quality ble 4 x 0.34 mm² re isolation V C (br, wh, bl, bk) table for C+tracks no ket PVC ter diameter of wires 3	
erating voltage max. 250 V AC/DC pply current per contact (40 °C) max. 4 A ing screw thread M12 x 1 mm² (recommended torque = 0.6 Nm) self-securing itection IP67 mperature range -25+85 °C, depending on cable quality bbe - and diameter of wires 4 x 0.34 mm² re isolation PVC (br, wh, bl, bk) table for C+tracks no tet diameter approx.5.0 mm nd radius (mobile) 10 x outer diameter mperature range (fixed) -30+70 °C mperature range (mobile) -5+70 °C mmercial data 52,000	
pply current per contact (40 °C) max. 4 A ing screw thread M12 x 1 mm² (recommended torque = 0.6 Nm) self-securing itection IP67 mperature range -25+85 °C, depending on cable quality ible -25+85 °C, depending on cable quality ible VC (br, wh, bl, bk) table for C+tracks No text diameter PVC (br, wh, bl, bk) ter diameter Approx. 5.0 mm nd radius (mobile) 10 x outer diameter no -470 °C mperature range (mobile) -5+70 °C mperature range (mobile) -5+70 °C mperature range (mobile) 62,000	
ing screw thread M12 x 1 mm² (recommended torque = 0.6 Nm) self-securing tection IP67 mperature range -5+85 °C, depending on cable quality bble	
tection IP67 mperature range -25+85 °C, depending on cable quality bbe	
mperature range-25+85 °C, depending on cable qualityableand diameter of wires4 x 0.34 mm²re isolationPVC (br, wh, bl, bk)table for C-tracksnoketPVCter diameterapprox. 5.0 mmand radius (mobile)10 x outer diameteron30+70 °Cormercial data-5+70 °Commercial data62,000	
bbe . and diameter of wires 4 x 0.34 mm² . and diameter of wires 4 x 0.34 mm² re isolation PVC (br, wh, bl, bk) table for C-tracks no ket PVC ter diameter approx. 5.0 mm nd radius (mobile) 10 x outer diameter mperature range (fixed) -30+70 °C mmercial data -30+70 °C oss weight 62,000	
and diameter of wires4 x 0.34 mm²re isolationPVC (br, wh, bl, bk)table for C-tracksnoketPVCter diameterapprox. 5.0 mmnd radius (mobile)10 x outer diameternperature range (fixed)-30+70 °Cmeretal data-30+70 °Commercial data-30.00	
re isolation PVC (br, wh, bl, bk) table for C-tracks no ket PVC ter diameter approx. 5.0 mm nd radius (mobile) 10 x outer diameter mperature range (fixed) -30+70 °C mmercial data -30+70 °C ommercial data -30+70 °C oss weight 62,000	
table for C-tracks no ket PVC ter diameter approx. 5.0 mm nd radius (mobile) 10 x outer diameter mperature range (fixed) -30+70 °C mmercial data -5+70 °C oss weight 62,000	
ketPVCter diameterapprox. 5.0 mmnd radius (mobile)10 x outer diametermperature range (fixed)-30+70 °Cmperature range (mobile)-5+70 °Commercial datacolspan="2">colspan="2" <td colspan<="" td=""></td>	
ter diameter approx. 5.0 mm nd radius (mobile) 10 x outer diameter mperature range (fixed) -30+70 °C mmercial data -5+70 °C ommercial data 62,000	
and radius (mobile) 10 x outer diameter mperature range (fixed) -30+70 °C mmercial data -5+70 °C oss weight 62,000	
nperature range (fixed) -30+70 °C nperature range (mobile) -5+70 °C ommercial data -5+70 °C oss weight 62,000	
mperature range (mobile) -5+70 °C mmercial data poss weight 62,000	
ommercial data oss weight 62,000	
biss weight 62,000	
t weight 62,000	
eight unit Gramm	
sic unit ST	
stoms tariff number 85444290	
it (piece) 1,000	
nited value 1,000	
omments	

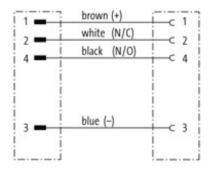
Plastic housings with good resistance against chemicals and oils.

The resistance to aggressive media should be individually tested for your application. Further details on request. Further cable lengths on request.

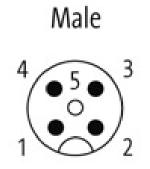
All data on this data sheet was compiled carefully.

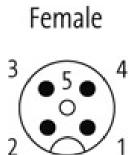
Liability regarding correctness, completeness, and actuality is limited to gross negligence. Created: 05/10

Circuit diagram



Contact layout





ELEKTRONIK stay connected

All data on this data sheet was compiled carefully. Liability regarding correctness, completeness, and actuality is limited to gross negligence. Created: 05/10